## I am an Exploration Geologist

#### Colouring and Activity Book




# I am an Exploration Geologist



Written by Ann-Thérèse Brace and Sheila Stenzel Illustrated by Heather Brown

**I am an Exploration Geologist** is produced by MineralsEd (Mineral Resources Education Program of BC) in partnership with the Association for Mineral Exploration British Columbia.

© 2008, 2010, 2013, 2019 MineralsEd (Mineral Resources Education Program of British Columbia) 1230-605 Robson St., Vancouver, BC V6B 5J3 Canada Tel. (604) 682-5477 | Fax (604) 682-5477 | Website: www.MineralsEd.ca







We are exploration geologists and we are off for the field season to look for valuable minerals.



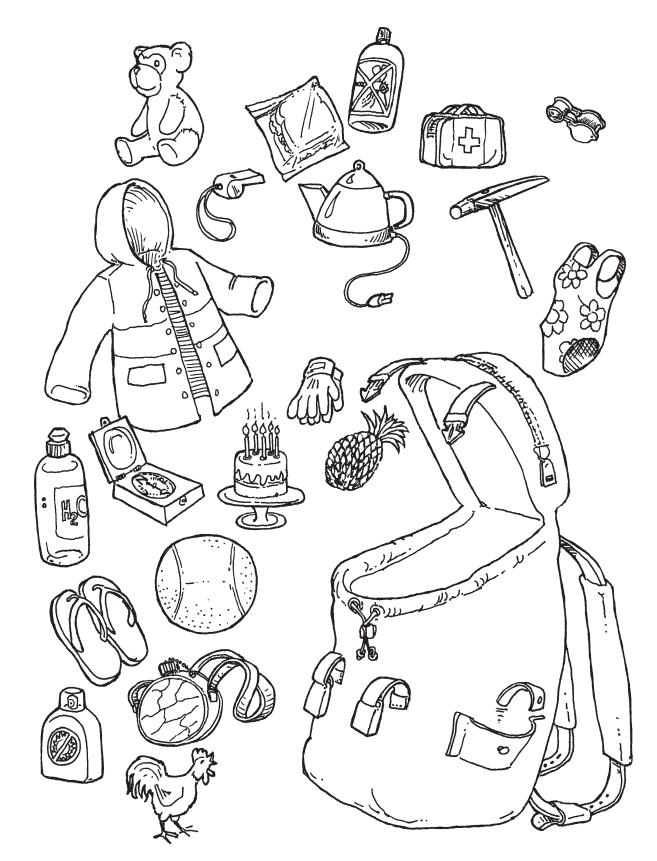
Oh good! Here is our transportation - a Beaver floatplane to take us to our base camp.




You might wonder what our base camp looks like. Well, here it is! Sure glad the camp crew went ahead and set it all up for us. This will be home for the summer!



I lost my rock hammer. Can you help me find it?



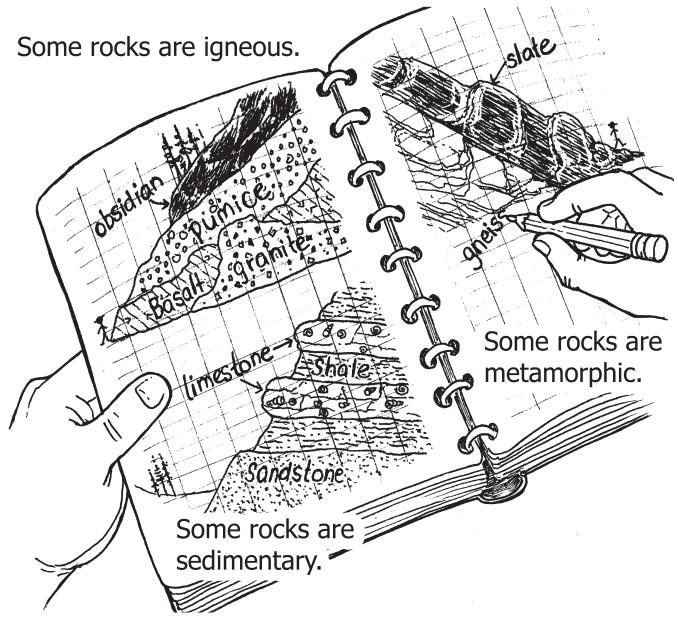
Sure glad we brought everything we need for a safe work day. Can you help me pack my backpack? Circle the things I need for the day.



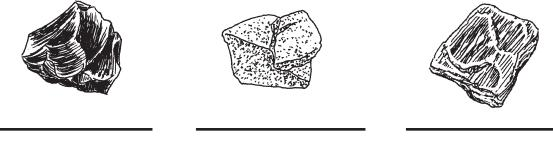
When we explore for minerals we either walk on foot, go by boat, or fly in a helicopter. Each day we explore a little further away from camp.



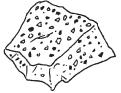
As we work we stop and look at all the rocks along the way. We break off samples with a rock hammer and look at them with a hand lens. We write what we see in our notebooks and mark the spot on our map.



Can you sort these rocks for me?














We make a map of all the different rocks we see. Help me make my geologic map! Colour the rock types the same as you did before!




When I find valuable minerals in a rock outcrop, my next job is to find out how big the mineral deposit might be.



When our backpacks are full of samples and our lunch is gone we head back to camp. We put our samples into buckets and send them out to a lab. We put our field notes into the computer.



After a long work day we are hungry. We all meet up in the cook tent for dinner. We talk about our day.



After dinner we are off to bed. What a great day. I wonder what we will find tomorrow?





## **Exploration Geologist**

#### **Word Search**

	X	а	е	S	u	0	е	n	g	i	S	n	t	n	q
	g	а	v	Ι	m	x	h	р	g	f	k	s	S	i	С
	b	а	С	k	р	а	С	k	Т	ο	0	е	i	а	0
	f	у	k	I	у	m	р	ο	0	u	t	d	g	t	m
	0	m	0	m	d	g	а	b	С	t	а	i	0	n	р
	е	r	k	m	е	t	е	s	t	с	0	m	I	u	u
	е	m	t	r	р	t	k	С	0	r	b	е	0	0	t
	е	x	р	Ι	0	r	а	t	i	ο	n	n	е	m	е
	v	s	а	n	S	w	n	m	w	р	а	t	g	d	r
	w	n	m	i	i	е	d	С	0	m	р	а	s	S	е
	е	f	Т	у	t	а	у	Т	h	r	j	r	q	m	m
	s	n	е	Ι	d	n	а	h	е	i	р	у	0	i	m
	m	i	n	е	r	а	Ι	f	а	i	k	h	k	n	а
	r	е	t	р	0	с	i	Т	е	h	f	е	i	е	h
	С	а	m	р	d	r	е	v	а	е	b	d	k	С	z
backpack beaver boat camp compass computer deposit exploration explore fieldwork	floatplane fly geologist hammer handlens helicopter hike igneous map metamorphic											mine mineral mountain notebook outcrop rock sample sedimentary tent			



Created by Puzzlemaker at DiscoverySchool.com





#### MineralsEd (Mineral Resources Education Program of BC)

MineralsEd is non-profit organization dedicated to encouraging Earth science, mineral resources and mining education in school. www.MineralsEd.ca



AME BC (Association for Mineral Exploration British Columbia) AME BC advocates a healthy, sustainable, and environmentally sound mineral exploration sector, and hosts Mineral Exploration Boundup, the world's largest

exploration sector, and hosts Mineral Exploration Roundup, the world's largest annual technical mineral exploration conference. www.amebc.ca